Cherry Chase Elementary Exploring our Strategic Plan Principal's Coffee March 14, 2025

By the end of this session, you will be able to:

- Describe how the district's Strategic Plan supports student learning and development.
- **Identify** key components of the Portrait of a Sunnyvale Learner and how they connect to your child's future.
- **Reflect** on how school initiatives align with your family's role in student success.
- **Explore** ways to partner with Cherry Chase to create an equitable and thriving learning environment.

What is our Promise?

Anyuou arou ori

bod off its parquad

Every student is known by **name, strength**, and **need**, ready to excel in high school and beyond, and lead a life of joy and purpose.













Critical Thinker & Effective Communicator









Critical Thinker & Effective Communicator









Effective Collaborator in a Global Society Critical Thinker & Effective Communicator





Resilient Lifelong Learners





Effective Collaborator in a Global Society



What qualities, skills, and traits do you hope your child develops as they grow?




- 1. **Read** the 4 areas of the Portrait of a Sunnyvale Learner.
- 2. Think about the qualities and traits you hope your child develops.
- Use the blank student figure to visually represent these qualities. You can write words or phrases, draw symbols or images that reflect your child's future growth.



What is the most important skill or trait you want your child to carry into the future?

How do we support student success?

Goal 1





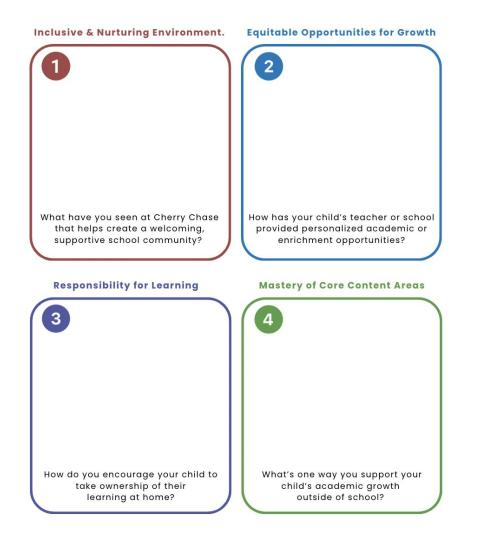
Goal 2

Goal 3





Goal 4



- 1. **Review** the 4 district goals and signature strategies.
- 2. Use the 4-quadrant chart to reflect on each goal. In each section write your response to one of these questions:
- What have you seen at Cherry Chase that supports this goal?
- What have you experienced with your child's teacher related to this goal?
- What can you do to support this goal at home?









What trends do we notice? How do we work together to support these goals?

Learning Without Limits



We believe in equity.

How can we promote equity in our school community?

Equity Statement - Give One, Get One

Read the Equity Statement and highlight a key idea that resonates with you.

\sim	A
()	M
L.S.	IJ

Write **one action or mindset** you can embrace to promote equity in your child's school experience.

Talk with 2 partners and add one new idea to your list from each person.

My partners' name:

My partners' idea:

2.___

Read the Equity Statement. Highlight a key phrase that resonates with you.

2. What is one action or mindset you can embrace to support equity in your child's education? Write your response.

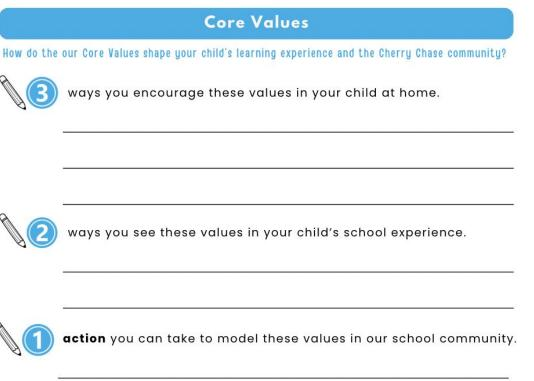
3. Find a partner, **share your idea**, and write down their idea in the space provided. Repeat to gather new perspectives.



How can families and schools work together to ensure all students feel supported and valued?

What do we value?

How do we support core values in our school community?



- 1. Read the Core Values. Think about how these values shape your child's learning.
- 2. Reflect & Write:
 - **3 ways** you encourage these values at home.
- **2 ways** you see these values reflected in your child's school experience.
- 1 action you can take to model these values in the school community.

Joy Compassion Justice Courage Excellence

What stood out to you in this reflection? How can families and schools work together to instill these values? When everyone in school learns, students learn the most.

Closing Reflections & Next Steps

- **Transformation requires action.** True transformation happens when we redesign how we support student learning.
- Every child thrives when schools and families partner with intention. What we model today shapes the future we want for our children.
- Let's keep the conversation going. Join us in creating a learning environment where every student feels valued, challenged, and supported.